

The autoTRADER.ca Price Index offers a monthly view of the Canadian automotive market by analyzing vehicle pricing data associated with over 400,000 new and used vehicle listings, bringing you the latest

OVERVIEW

in pricing shifts and trends over time.

\$ 18,788

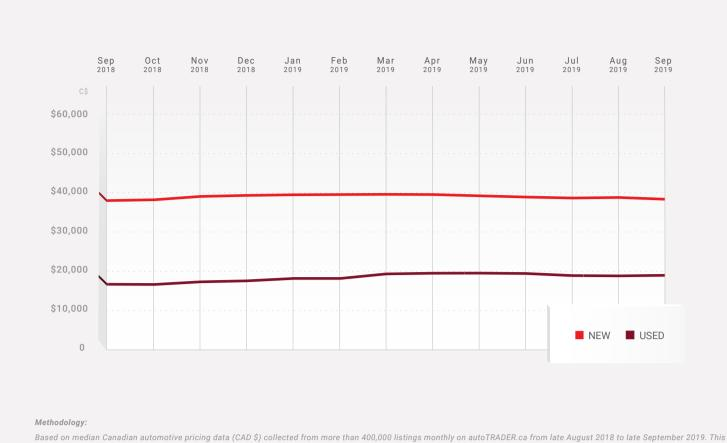
▲10.6% yoy

SEPTEMBER 2019

NATIONAL MEDIAN PRICE

\$ 38,866 ▲ 1.6% yoy

Marketplace Index (Cars, SUVs, Trucks)



order to ensure that high or low price outliers do not skew results. Any changes under 0.1% have been denoted as 0.0%

▲ 2.7% yoy

chart focuses on the median price of a vehicle, which is defined as the middle price; half of the cars sold in Canada are priced below the median and half are priced above. In addition to median pricing, year-over-year (YOY) price changes from August 26, 2018 to September 25, 2019 have been identified in blue. Median price has been charted, rather than average, in

SEPTEMBER 2019

▲ 2.5% yoy ▲ 0.7% yoy \$27,030 \$36,560

NATIONAL MEDIAN PRICE

By Body Type



SEPTEMBER 2019 MEDIAN PRICE



British Columbia

\$40,885 **1.5%** yov

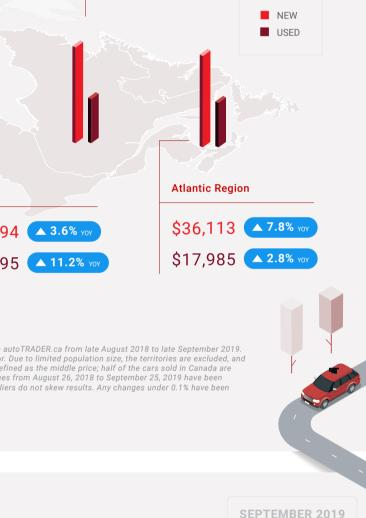
\$19,988 46.5%

NATIONAL MEDIAN PRICE By Region

Manitoba and Saskatchewan

\$44,096 **A 3.3%** yoy

\$23,800 (**A** 13.9% vov



Québec

\$32,931 **1.2%** yoy

\$16,344 **A** 9.0% yov

SEPTEMBER 2019

\$26,888

\$109,900

\$59,900

\$28,995

\$30,500

\$59,900

\$169,900

\$109,017

\$47,380

\$77,593

\$83,994

1. Ford F-150

\$30,995

\$57,627



\$58,480 Mercedes-Benz C-Class Honda Civic \$10,488 \$25,046

7.

2. Ford Mustang

3. BMW 3 Series

Porsche 911

Jeep Wrangler

10. Chevrolet Corvette

Mercedes-Benz E-Class

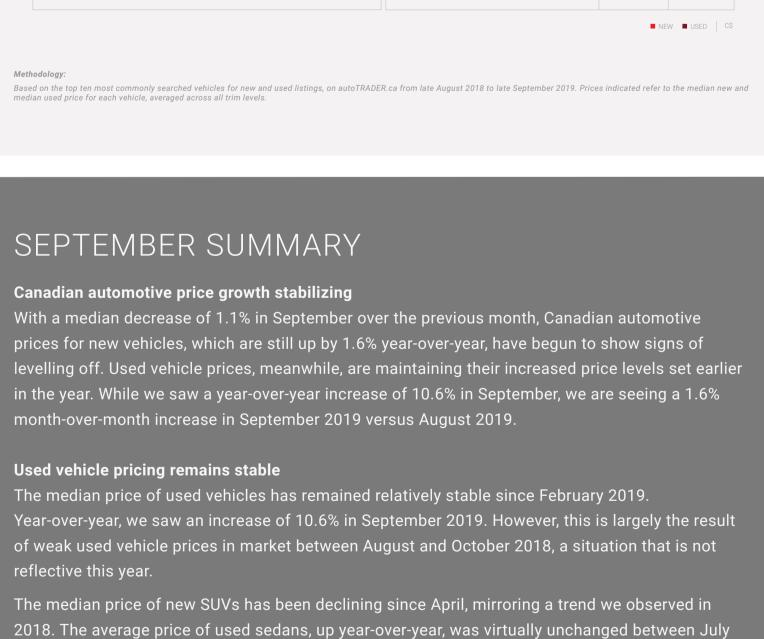
BMW M

\$47,168

\$59,278

\$24,995

\$20,389



approximately \$21,000 in September 2018. Highest year-over-year price increases charted in Atlantic Region, Manitoba & Saskatchewan

month-over-month prices in these regions have started to stabilize, whereas last September, prices were on the decline. Used Asian manufactured vehicles continue to retain value year-over-year The price of new Asian-manufactured vehicles has remained steady thus far in 2019, with the median price landing at \$30,585 in September. This is in contrast to the steady price increases in

new Asian vehicles we saw throughout 2018. Last year, the average price for new Asian vehicles

After some price variance earlier in this year, September saw the price of new Asian vehicles begin

to level off. Last year, prices were on a primarily upward trajectory throughout the year. Since February, the average price of used Asian-manufactured vehicles has remained steady and is currently at \$16,588. Year-over-year, used Asian vehicles have shown the highest increase in

saw small increases every month save for September and December.

For media inquiries, please contact Kevin Cheng: kevin.cheng@trader.ca | 416.666.0663

Across Canada, the Atlantic region saw the highest year-over-year price increase for new cars at 7.8% in September. For used vehicles, Manitoba and Saskatchewan have experienced the largest

and September, again reflecting a pattern we saw during the same period last year. In the meantime, the price of used trucks has remained flat for six of the past seven months. This

with an average price of approximately \$22,000. This is in contrast to the average price of

year-over-year median price increase at 13.9%, followed by Ontario at 11.2%. In addition,

contrasts with the situation in 2018, when median used truck prices fluctuated by plus or minus 6% over the course of the year. The price of used SUVs has also been consistent thus far through 2019,

median price, going up 10.6% over last year's prices, which were flat from July to October. Used North American and European vehicle average prices, meanwhile, remain within a tight range, with little change month-over-month. The median price of new North American vehicles has also remained steady all year. New European vehicle prices have decreased somewhat in June but have since recovered, according to the September Price Index.

